Section 2

MARKET LEADERSHIP IN BUILDING MATERIALS

Jaime Hill President, Building Materials



Mario Cuomo Bridge, NY Amrize inside

BUILDING MATERIALS OVERVIEW



2024 Revenues¹

~50%

~50%

Cement

18 Cement plants
141 Cement terminals
55 Cementitious product operations

Aggregates & Other Construction Materials²

462 Aggregate operations
269 Ready-mix concrete plants
50 Asphalt operations
35 Concrete product sites

¹ Revenues net of eliminations. Percent of revenues by product line based on revenues before eliminations.
² Includes Ready-mix concrete, Asphalt and other construction materials.



BUILDING MATERIALS HIGHLIGHTS

Unparalleled scale and attractive industry fundamentals

2 Leading cement positions, mineral reserves and logistics

Strong aggregate positions with complementary ready-mix

4 Superior track record of profitable growth



1

3

1 UNPARALLELED SCALE AND ATTRACTIVE INDUSTRY FUNDAMENTALS **THE MARKET LEADER IN NORTH AMERICAN BUILDING MATERIALS**

North America's #1 Cement Company

with a highly efficient and extensive logistics network

#1 or #2 Market Positions

in 85% of Aggregate markets served¹

71 Years and 46 Years

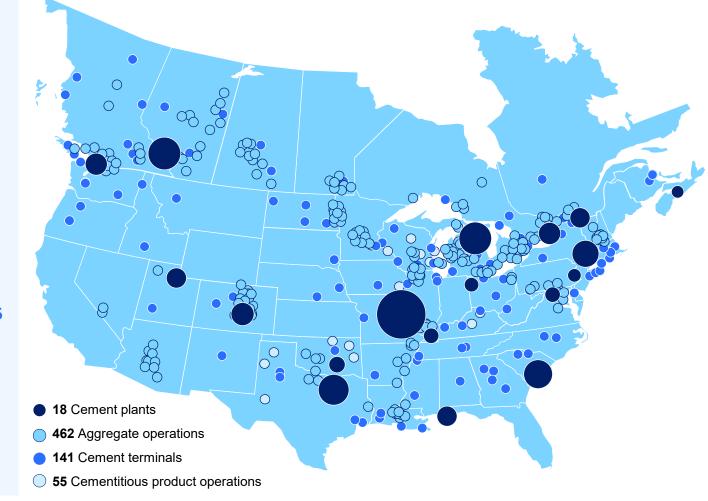
of Cement and Aggregate mineral reserves, respectively

Leading Manufacturing Capabilities

with the scale to reliably serve growing demand

Serving Growing Markets

with attractive supply and demand dynamics





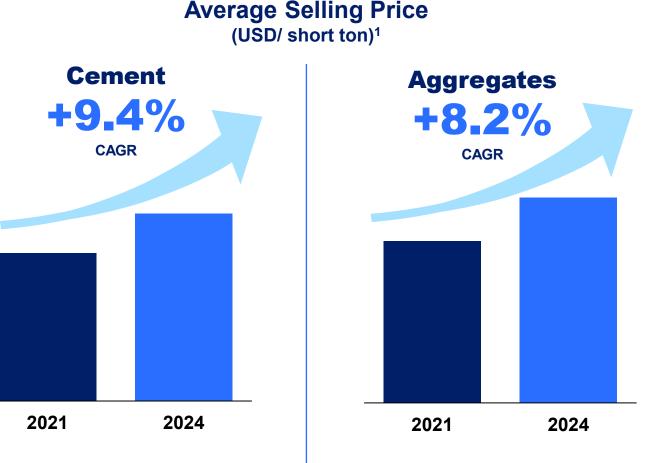
1 UNPARALLELED SCALE AND ATTRACTIVE INDUSTRY FUNDAMENTALS **PRICING GROWTH DRIVEN BY MARKET DYNAMICS AND LOCAL LEADERSHIP**

Limited Natural Resources: Cement and Aggregates are non-renewable and increasingly in demand

Highly Regulated: Strict permitting and limited raw material access

Logistical Advantage: Customers value local supply due to costs of transporting heavy materials

Local Leadership Model: Strategy to be a leader in our markets assures superior customer service and quality of supply





1 UNPARALLELED SCALE AND ATTRACTIVE INDUSTRY FUNDAMENTALS **OUR TRACK RECORD OF EXECUTING ON MEGA PROJECTS**



Golden Pass — Sabine Pass, TX

130K tons of cement590K cy ready-mix1.7M tons of aggregates

Three natural gas liquefaction trains with export capacity of 18M tons per year



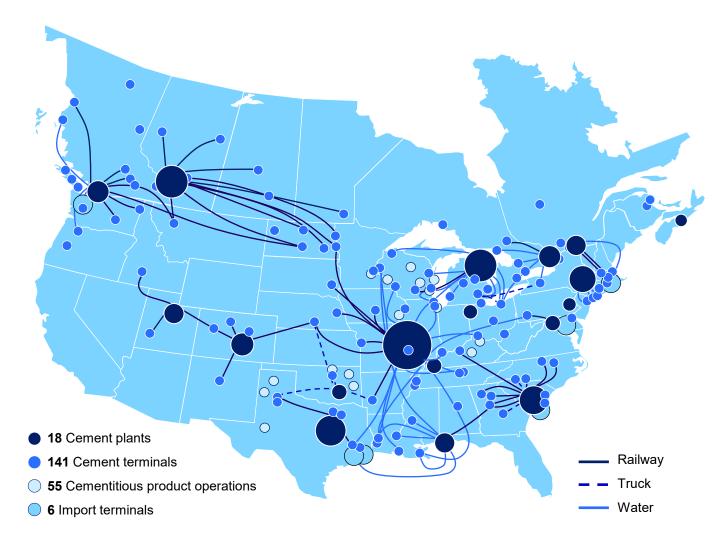
Port Arthur — Port Arthur, TX

170K tons of cement410K cy ready-mix300K tons of aggregates

Two natural gas liquefaction trains and two LNG storage tanks with export capacity of 13M tons per year



2 LEADING CEMENT POSITIONS, MINERAL RESERVES AND LOGISTICS NORTH AMERICA'S #1 CEMENT COMPANY



25M Tons sold in 2024

71 years of reserves

Leading Water and Rail Transportation Network

providing unrivalled flexibility and reliability of supply

Ste. Genevieve at the Heart

North America's largest cement plant located on the Mississippi River with barge and rail access

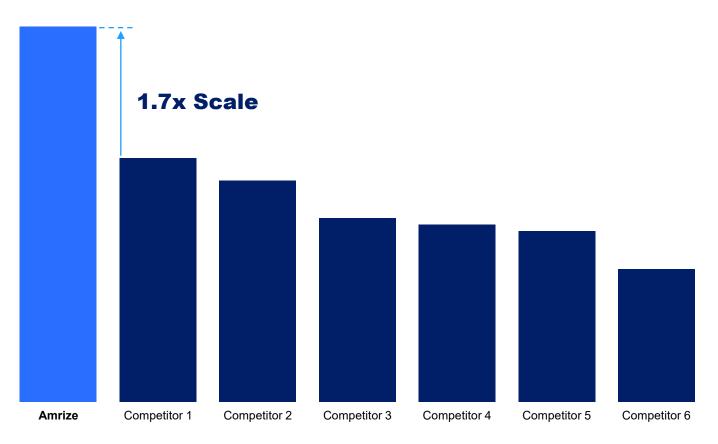
Close Proximity to Customers


to provide them with an unparalleled level of service



2 LEADING CEMENT POSITIONS, MINERAL RESERVES AND LOGISTICS UNMATCHED SCALE AND PRODUCTION CAPACITY

North America Share of Cement Production Capacity¹

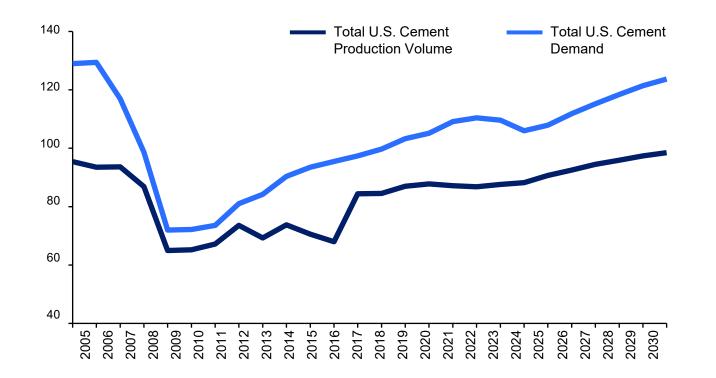






2 LEADING CEMENT POSITIONS, MINERAL RESERVES AND LOGISTICS ATTRACTIVE INDUSTRY STRUCTURE

U.S. Cement Production Volume and Demand (MT)¹



Attractive cement market outlook with **demand** forecasted to outpace supply

Limited increase of production capacity

~75% of cement imports from established producers; needed to satisfy demand



2 LEADING CEMENT POSITIONS, MINERAL RESERVES AND LOGISTICS KEY INVESTMENTS TO INCREASE PRODUCTION CAPACITY & EFFICIENCIES



Hagerstown Plant Maryland

Implemented alternative fuel system to replace 45% of fuel capacity in H1 2024



Ste. Genevieve Plant Missouri

Expansion of flagship plant will add 660,000 tons of production capacity annually by H2 2025



Skippers Plant Virginia

Beneficiating landfilled ash to replace raw materials used in cement and concrete by H1 2026



St. Constant Plant Quebec

Installing new clinker line, expanding capacity ~30% and reducing costs ~35% by H2 2027

\$4/ton

of cost savings

5.5M+ tons

of total cement capacity

~8M tons

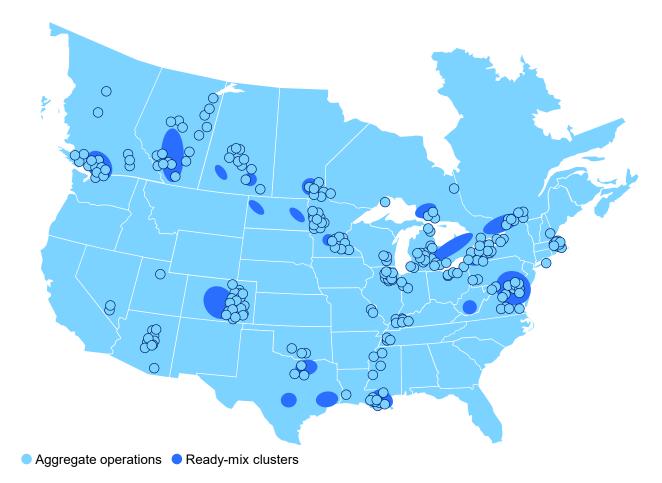
of repurposed landfilled ash

~300K tons

of incremental cement capacity



3 STRONG AGGREGATE POSITIONS WITH COMPLEMENTARY READY-MIX **SCALED AGGREGATES BUSINESS**



462 Aggregate operations

269 Ready-mix concrete plants

11B tons Proven Aggregate reserves and resources

#1 or #2 Market Positions

in 85% of Aggregate markets served¹

Extensive Logistics Network

70+ distribution hubs including 20 docks


3 STRONG AGGREGATE POSITIONS WITH COMPLEMENTARY READY-MIX **PIPELINE OF MINERAL RESOURCES DRIVES FUTURE GROWTH**



3 STRONG AGGREGATE POSITIONS WITH COMPLEMENTARY READY-MIX **THE PARTNER OF CHOICE IN READY-MIX**











Value added high performance ready-mix offering Footprint that includes 269 ready-mix concrete plants, of which 26 are portable plants



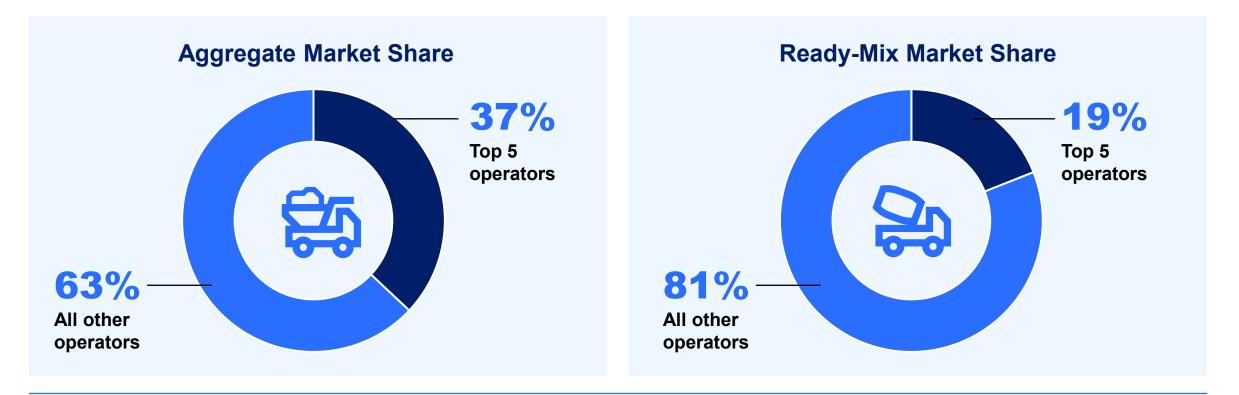
Ready-mix direct technology offering drives customer loyalty



Innovation experts and laboratories to support our customers' ambitions



3 STRONG AGGREGATE POSITIONS WITH COMPLEMENTARY READY-MIX FRAGMENTED MARKETS CREATE ATTRACTIVE BOLT-ON OPPORTUNITIES



28

Acquisitions completed since 2018



3 STRONG AGGREGATE POSITIONS WITH COMPLEMENTARY READY-MIX **EXPANSION PROJECTS SUPPLEMENT GROWTH STRATEGY**



Quarry Extension Ontario

Unlocked new reserves for largest quarry in the Toronto market in H1 2024



Greenfield Quarry Oklahoma

Develop quarry to supply fast growing Dallas-Fort Worth market by H2 2025



New Ready-Mix Plant Texas

Install new greenfield plant to support Dallas-Fort Worth expansion by H2 2026



Plant Upgrades West Virginia

Increase throughput and rail loadout efficiency in the Washington D.C. market by H1 2027

~4M tons

of annual aggregate sales



of new reserves

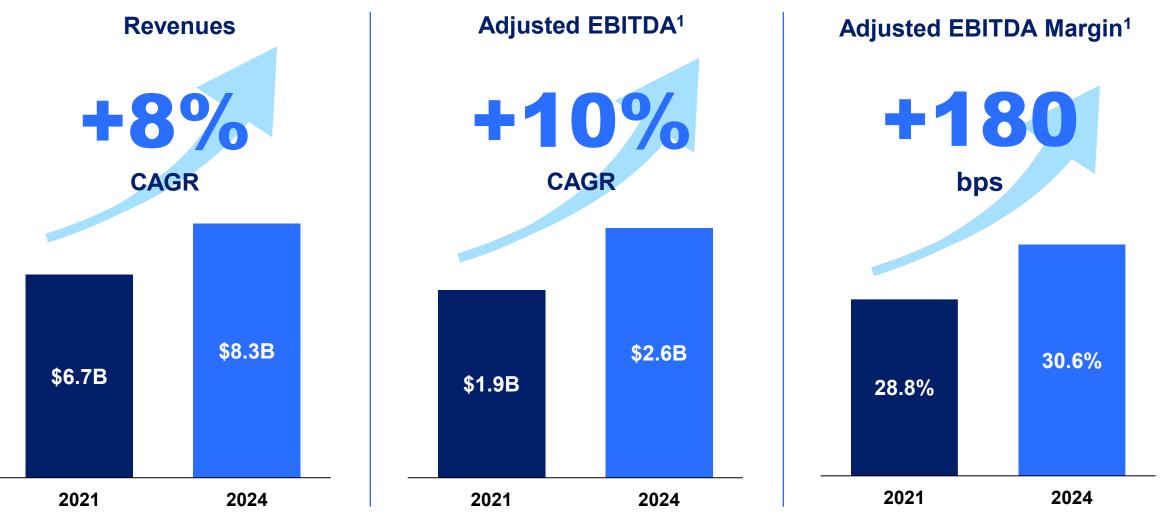
~75M tons ~200M tons

of permitted reserves

~120K cy

of annual ready-mix production

4 SUPERIOR TRACK RECORD OF PROFITABLE GROWTH STRONG GROWTH AND MARGIN EXPANSION IN BUILDING MATERIALS





BUILDING MATERIALS KEY TAKEAWAYS



Unparalleled scale and attractive industry fundamentals



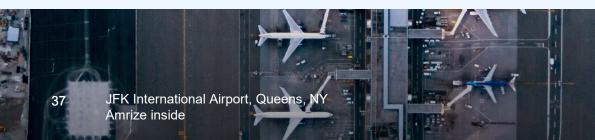
Leading cement positions, mineral reserves and logistics

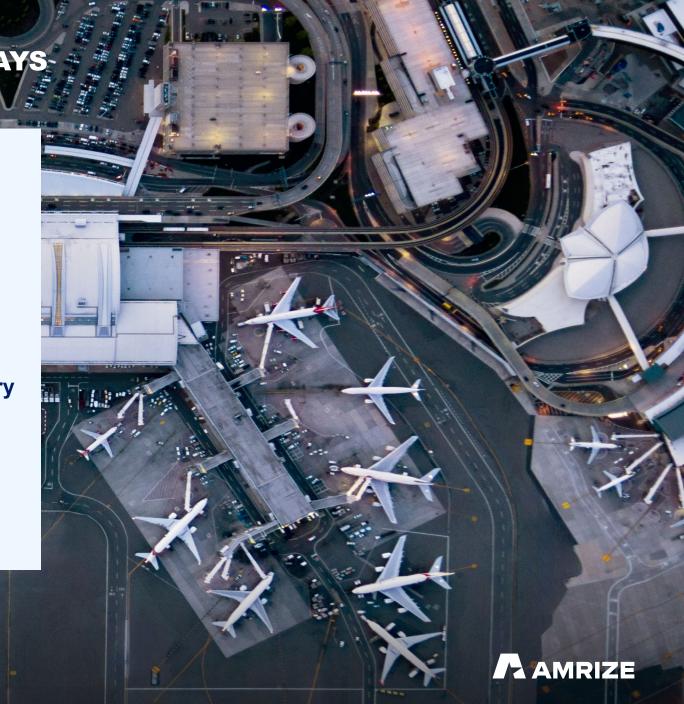


Strong aggregate positions with complementary ready-mix



Superior track record of profitable growth





SAFE HARBOR STATEMENT

This presentation (and the information contained herein or provided to you in connection herewith) contains forward-looking statements with respect to the future financial or business performance, strategies, or expectations of Amrize AG (the "Company"). Forward-looking statements are typically identified by words or phrases such as "trend," "potential," "opportunity," "pipeline," "believe," "comfordable," "expect," "anticipate," "current," "intention," "estimate," "position," "assume," "outlook," "continue," "remain," "maintain," "suctain," "suctain," "seek," "achieve," and similar expressions, of ture or company such as "ture or company such as "ture or company such as "ture or company is particular by expect," and ismilar expressions, of ture or company such as "ture or company such

Important factors that could cause actual results to differ from those in our forward-looking statements include, without limitation: 1) the effect of political, economic and market conditions and geopolitical events, 2) the logistical and other challenges inherent in our operations, 3) the actions and initiatives of current and potential competitors, 4) the level and volatility of, interest rates and other market indices, 5) the outcome of pending litigation, and 6) the impact of current, pending and future legislation and regulation. In addition, no assurance can be given that any plan, initiative, projection, goal, commitment, expectation, or prospect set forth in this presentation can or will be achieved. Some of the other important factors that could cause the Company's actual results to differ materially from those projected delays in complete, or unexpected delays in complete, benefits or opportunities or opportunities expected from the Spin-Off, that the Company may include, but are not limited to: factors that could have achieved as a separate, publicly traded company; and the Company's historical and pro forma financial information is not necessarily representative of the results that it would have achieved as a separate, publicly traded company and therefore may not be a reliable indicator of its future results; the Company's obligation to indemnify Holcim pursuant to the agreements entered into connection with the Spin-Off and the risk Holcim may not fulfill any obligations to indemnify the Company may be liable for certain tax liabilities of Holcim for services if provides form Hosping trade to post-active provides form the Spin-Off, entain the agreements; the Company may necisive worse commercial terms from third-parties for services if provide funds to formation is not necessarily representative of the results that it would have achieved as a separate, publicly traded company and therefore may not be a reliable indicator of its future results; the Company's obligation to indemnify Holcim pursuant

Forward-looking statements contained in this presentation regarding past trends or activities should not be taken as a representation and/or warranty that such trends and activities will continue in the future. As a result, you should not unduly rely on any forward-looking statements. New risk factors and uncertainties may emerge from time to time, and it is not possible for management to predict all risk factors and uncertainties. There can be no guarantee that the Spin-Off will be completed in the expected form or within the statement or portunities as a result of these actions. Neither can there be any guarantee that shareholders will achieve any particular level of returns, or that either Holicim or SpinCo will be commercially successful in the future or achieve any particular credit rating or financial result. Any forward-looking statements on and except to the extent required by applicable securities laws and regulations of the United States or any other laws, we expressly disclaim any obligation or undertaking to publicly update or revise any forward-looking statements or any change in events. We caution investors not to rely unduly on any forward-looking statement on Form 10, including but not limited to the matters described under "Risk Factors", "Management's Discussion and Analysis of Financial Condition and Results of Operations" and in other sections. The registration statement on Form 10 identifies and addresses other important risks and uncertainties that could cause actual events and results to differ materially from those contained in the forward-looking statements. A copy of the current registration statement on Form 10 is available on Holcim's spin-off investor/looking statements. A copy of the current frequired by applicable securities and Exchange Commission but has not yet been declared effective. The Form 10 is subject to change and will be made final prior to the effective date

Non-GAAP Financial Measures: The following presentation includes a discussion of certain historical and forward-looking non-GAAP financial measures. These measures include: Segment Adjusted EBITDA and Segment Adjusted EBITDA Margin, Adjusted EBITDA Margin, EBITDA and EBITDA Margin, Net Leverage Ratio, Free Cash Flow and Cash Conversion. These non-GAAP financial measures should no be considered as alternatives to the earnings measures defined by U.S. GAAP. We utilize these non-GAAP financial measures defined by U.S. GAAP. We utilize these non-GAAP financial measures defined by U.S. GAAP. We utilize these non-GAAP financial measures defined by U.S. GAAP. We utilize these non-GAAP financial measures defined by U.S. GAAP. We utilize these non-GAAP financial measures defined by U.S. GAAP. We utilize these non-GAAP financial measures closely correlate to long-term enterprise value. We believe that measuring performance segment Adjusted EBITDA and Segment Adjusted EBITDA and Segment Adjusted EBITDA Margin, Net Leverage Ratio, Free Cash Flow and Cash Conversion is useful to investors because it enables consistent evaluation of our operational performance period to period as a termatives of the easures is useful to investors because it enables consistent evaluation of our operational performance period to period t

DISCLAIMER

By accessing this presentation (and the information contained herein), you agree to be bound by and liable for breach of the following terms and conditions: the presentation (and the information contained herein) is provided to you by Holcim Ltd ("Holcim") and any of its current subsidiaries or affiliates (including Amrize Ltd and together with Holcim, collectively, the "Holcim Group") on a confidential basis. You hereby undertake, unconditionally and without any limitation or restriction (i) not to disclose, (re-)distribute, pass on and or make available, whether directly or indirectly, all or part of the presentation (and the information contained herein) to any third-party (including, but not limited to, the press) and (ii) not to publish or reproduce all or part of the presentation (and the information contained herein).

The information contained in this presentation has been prepared as of the date of this presentation. In providing this presentation contained herein), no legal entity of the Holcim Group undertakes any obligation to (i) provide you with access to any additional information, (ii) to update the information contained herein or any additional information or (iii) to correct any inaccuracies in the information contained herein, which may become apparent. This presentation to (i) sell or issue, or any solicitation of any offer to purchase or subscribe for, any securities of any legal entity of the Holcim Group, or (ii) to enter into any contract, agreement or commitment whatsoever with any legal entity of the Holcim Group. This presentation is for informational use only and does not constitute a prospectus as defined in the Swiss Financial Services Act ("FinSA") or under the applicable laws of any other jurisdiction.

Neither this presentation (nor the information contained herein), nor any part of it, (i) constitutes investment advice, and/or (ii) should form the basis of, or be relied on in connection with, any purchase, sale or subscription of any securities of any legal entity of the Holcim Group and/or (iii) should be relied on in connection with any contract, agreement or commitment whatsoever.

The information contained herein has been obtained from sources believed by Holcim to be reliable. Whilst all reasonable care has been taken to ensure that the information stated herein is accurate and that the opinions and expectations contained herein are fair and reasonable, neither have been independently audited, reviewed and/or verified and no representation or warranty, expressed or implied, is or will be made by any legal entity of the Holcim Group with respect to the fairness, completeness, correctness, reasonableness or accuracy of any information, opinions and/or expectations contained herein. In particular, certain of the financial information contained herein has been derived from sources such as accounts maintained by management of Holcim in the ordinary course of business, which have not been independently verified or audited and may differ from the results of operations presented in the historical audited from sources such as accounts maintained by management of Holcim and/or any other legal entity of the Holcim Group. No legal entity of the Holcim Group, nor any of their respective directors, officers, managers, employees, consultants, advisers, agents or representatives shall have any lability whatsoever (in negligence or otherwise arising from any use of this presentation (and the information contained herein), or any action taken by you or any of your directors, officers, managers, employees, consultants, advisers, agents or representatives on the basis of this presentation (and the information contained herein) or otherwise arising in connection therewith.

